
Van Schaik



South African Family Practice Manual 4th edition

Bob Mash, Hanneke Brits, Mergan Naidoo and Tasleem Ras

840 pages February 2023

ISBN: 978 0 627 03979 9 - R960.00 (provisional) elSBN: 978 0 627 03980 5 - R864.00 (provisional)

Ideally suited to:

Medical students, interns, community service medical officers and general practitioner

Blurb

South African Family Practice Manual is a practical text that focuses on the "how to" of working in the district health services. It includes the core skills required of family physicians, which registrars in family medicine need to acquire during their training, as well as additional skills relevant to family practice in different settings. It is also relevant to other clinicians working in district health services, such as medical officers, general practitioners, nurse practitioners and clinical associates, in both primary health care and district hospital environments. The majority of skills are clinical and cover health promotion, disease prevention, therapeutics and interventions, rehabilitation and palliative care for both adults and children. There are also sections that deal with skills related to supporting community-oriented primary care, clinical training and teaching as well as leadership and clinical governance.

South African Family Practice Manual is a project of the South African Academy of Family Physicians, which is the national professional body for family medicine, and has been a key resource for family medicine training in this country as well as many others across Africa. This fourth edition has three new section editors and a wide variety of new authors to ensure that the content is relevant to the next generation of family physicians. New topics have been added, such as history taking in sexual health, point-of-care ultrasound, helping people with impairments, and mentoring and helping the learner in difficulty. All chapters have been revised to ensure that they are up to date.

South African Family Practice Manual is relevant for medical students, interns, medical officers, registrars, general practitioners and family physicians, as well as nurse practitioners and clinical associates, all of whom will find many of the skills essential to their development and practice.


Table of contents

SECTION 1: THE CONSULTATION

- 1. How to communicate effectively in the consultation
- 2. How to consult a child or adolescent
- 3. How to take a sexual history
- 4. How to perform a brief, appropriate neurological examination
- 5. How to examine the feet of patients with diabetes
- 6. How to do a rapid musculo-skeletal screening examination
- 7. How to examine and assess low back pain
- 8. How to do brief behaviour change counselling
- 9. How to break bad news



S Van Schaik



South African Family Practice Manual 4th edition

Bob Mash, Hanneke Brits, Mergan Naidoo and Tasleem Ras

840 pages February 2023

ISBN: 978 0 627 03979 9 - R960.00 (provisional) elSBN: 978 0 627 03980 5 - R864.00 (provisional)

- 10. How to develop a counselling style
- 11. How to work with an interpreter
- 12. How to manage the difficult patient
- How to assess family structure and resources
- 14. How to assess family function
- 15. How to hold a family conference

SECTION 2: COMMUNITY-ORIENTATED PRIMARY CARE

- 16. How to support the implementation of community-orientated primary care
- 17. How to provide support to primary health care teams in your community
- 18. How to link the primary health care teams to the rest of the health system, other sectors and the community

SECTION 3: CHILD HEALTH


- 19. How to do a developmental assessment
- 20. How to assess growth and classify malnutrition in children
- 21. How to do childhood immunisation
- 22. How to administer an intramuscular injection to a child
- 23. How to do a suprapubic bladder aspiration in a a young child
- 24. How to get intravenous access in a child
- 25. How to establish an intraosseous infusion in a child
- 26. How to perform a lumbar puncture in a child
- 27. How to assess a child's chest radiograph
- 28. How to do a skin test for tuberculosis in a child
- 29. How to assess and manage child abuse
- 30. How to use the Road to Health booklet
- 31. How to do a well newborn check
- 32. How to assess gestational age at birth
- 33. How to resuscitate a newborn
- 34. How to insert an umbilical vein catheter
- 35. How to establish kangaroo mother care for preterm infants
- 36. How to manage phototherapy
- 37. How to use the Integrated Management of Childhood Illness chart booklet

SECTION 4: WOMEN'S HEALTH

- 38. How to use the antenatal growth chart
- How to examine a pregnant woman
- 40. How to do a single screening ultrasound in pregnancy
- 41. How to assess foetal wellbeing through its movements
- How to assess foetal wellbeing during labour 42.
- How to use a partogram and assess progress of labour 43.
- 44. How to conduct a normal vaginal delivery
- 45. How to conduct an assisted vaginal delivery



Van Schaik



South African Family Practice Manual 4th edition

Bob Mash, Hanneke Brits, Mergan Naidoo and Tasleem Ras

840 pages February 2023

ISBN: 978 0 627 03979 9 - R960.00 (provisional) eISBN: 978 0 627 03980 5 - R864.00 (provisional)

- 46. How to do a Caesarean section
- 47. How to do and suture an episiotomy
- 48. How to repair a third-degree tear
- 49. How to remove the placenta manually
- 50. How to do cervical cancer screening
- 51. How to insert long-term contraceptive devices:intrauterine contraceptive devices and hormonal implants
- 52. How to do a minilaparotomy tubal ligation
- 53. How to do a laparoscopic tubal ligation
- 54. How to do a medical termination of pregnancy
- 55. How to do a manual vacuum aspiration
- 56. How to do a laparotomy for ectopic pregnancy
- 57. How to do culdocentesis
- 58. How to treat a Bartholin's cyst or abscess
- 59. How to do an endometrial biopsy
- 60. How to do a paracervical block and remove a cervical polyp
- 61. How to take care of a sexually assaulted person
- 62. How to use and implement ESMOE

SECTION 5: ADULT HEALTH

- 63. How to perform a lumbar puncture in an adult
- 64. How to record an electrocardiogram
- 65. How to interpret an electrocardiogram
- 66. How to do an exercise electrocardiogram test
- 67. How to use inhalers and spacers
- 68. How to do office spirometry
- 69. How to use a peak expiratory flow meter
- 70. How to read a chest radiograph
- 71. How to do a pleural tap
- 72. How to nebulise a patient
- 73. How to take blood samples in adults
- 74. How to give an injection
- 75. How to interpret a barium swallow

SECTION 6: MENTAL HEALTH


- 76. How to manage a mental health care user in terms of the Mental Health Care Act
- 77. How to do a mini mental-state examination
- 78. How to screen for mental problems
- 79. How to screen for an alcohol drinking problem

SECTION 7: ENT, EYES AND SKIN

- 80. How to examine the eye
- 81. How to treat the eye
- How to remove a foreign body from the nose



Van Schaik



South African Family Practice Manual 4th edition

Bob Mash, Hanneke Brits, Mergan Naidoo and Tasleem Ras

840 pages February 2023

ISBN: 978 0 627 03979 9 - R960.00 (provisional) elSBN: 978 0 627 03980 5 - R864.00 (provisional)

- 83. How to remove a foreign body from the ear canal
- 84. How to examine and treat the ear
- 85. How to examine the mouth and throat, and collect oral and nasal specimens
- 86. How to do a tonsillectomy
- 87. How to drain a peritonsillar abscess
- 88. How to manage epistaxis
- 89. How to evaluate nasal trauma
- 90. How to conduct skin prick testing
- 91. How to do a skin biopsy, cryotherapy and electrotherapy
- 92. How to excise a sebaceous cyst
- 93. How to apply a compression bandage for chronic venous ulcers
- 94. How to partially remove a nail to manage an ingrowing toenail
- 95. How to treat warts
- 96. How to approach the care of acute and chronic wounds

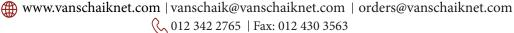
SECTION 8: ORTHOPAEDICS

- 97. How to examine for and inject a painful shoulder
- 98. How to examine for and inject tennis elbow and golfer's elbow
- How to examine for and inject De Quervain's tenosynovitis
- 100. How to examine for and inject carpal tunnel syndrome
- 101. How to measure shortening of the legs
- 102. How to diagnose and inject trochanteric bursitis
- 103. How to examine, aspirate and inject an inflamed knee
- 104. How to assess acute ankle injury
- 105. How to interpret radiographs of arthritic joints
- 106. How to apply plaster casts and splints
- 107. How to apply traction
- 108. How to do closed reduction of common limb fractures
- 109. How to reduce dislocations of the shoulder, elbow and hip
- 110. How to aspirate or excise ganglia
- 111. How to apply a clubfoot cast
- 112. How to perform an emergency fasciotomy

SECTION 9: SURGERY

- 113. How to do a vasectomy
- 114. How to do a circumcision
- 115. How to manage haemorrhoids and perianal haematomas
- 116. How to read an abdominal radiograph
- 117. How to do fine-needle aspiration biopsy, a core needle biopsy and excision biopsy
- 118. How to insert a urinary catheter
- 119. How to do proctoscopy and sigmoidoscopy
- 120. How to reduce a paraphimosis
- 121. How to perform a ring block of the penis
- 122. How to incise and drain an abscess
- 123. How to drain or remove a hydrocoele
- 124. How to interpret an intravenous pyelogram










S Van Schaik



South African Family Practice Manual 4th edition

Bob Mash, Hanneke Brits, Mergan Naidoo and Tasleem Ras

840 pages February 2023

ISBN: 978 0 627 03979 9 - R960.00 (provisional) elSBN: 978 0 627 03980 5 - R864.00 (provisional)

- 125. How to perform a lower extremity amputation
- 126. How to perform an appendectomy

SECTION 10: ANAESTHETICS

- 127. How to do a pre-anaesthetic assessment
- 128. How to administer oxygen
- 129. How to check the anaesthetic machine
- 130. How to administer general anaesthesia
- 131. How to provide inhalational induction of anaesthesia
- 132. How to monitor a patient during anaesthesia
- 133. How to monitor a patient recovering from anaesthesia
- 134. How to administer and reverse muscle relaxants
- 135. How to administer regional anaesthesia and local blocks
- 136. How to administer a spinal anaesthetic
- 137. How to administer procedural sedation and analgesia
- 138. How to perform ketamine anaesthesia
- 139. How to decontaminate anaesthetic equipment

SECTION 11: EMERGENCIES


- 140. Algorithms for emergencies
- 141. How to intubate a patient and manage the airway
- 142. How to do a cricothyroidotomy
- 143. How to insert an intercostal drain
- 144. How to relieve a tension pneumothorax
- 145. How to insert a central venous line
- 146. How to relieve a cardiac tamponade
- 147. Transcutaneous cardiac pacing
- 148. How to do a primary survey
- 149. How to do a secondary survey
- 150. How to obtain an arterial blood sample
- 151. How to do a point of care ultrasound
- 152. How to insert a nasogastric tube
- 153. How to give a blood transfusion
- 154. How to measure the Glasgow Coma Scale
- 155. How to interpret X-rays in a trauma patient
- 156. How to calculate the percentage of burn
- 157. How to manage poisoning or toxic exposure
- 158. How to restrict spinal motion
- 159. How to transport a critically ill patient from primary to secondary care
- 160. How to remove percutaneous foreign bodies
- 161. How to suture a laceration
- 162. How to debride a wound

SECTION 12: REHABILITATION

- 163. Approach to assessing disability and rehabilitation
- 164. How to assess a patient requesting a disability grant



S Van Schaik



View more here

South African Family Practice Manual 4th edition

Bob Mash, Hanneke Brits, Mergan Naidoo and Tasleem Ras

840 pages February 2023

ISBN: 978 0 627 03979 9 - R960.00 (provisional) elSBN: 978 0 627 03980 5 - R864.00 (provisional)

- 165. The role of the family physician in the rehabilitation of a stroke
- 166. A structured approach to coordinating the care of people and families with cerebral palsy
- 167. How to care for a person with spinal cord affliction
- 168. How to care for amputees

SECTION 13: PALLIATIVE CARE

- 169. How to care for the dying patient and communicate with the patient and family
- 170. The use of syringe drivers to deliver continuous subcutaneous infusions in palliative care
- 171. How to assess pain

SECTION 14: CLINICAL MANAGEMENT AND ADMINISTRATION

- 172. How to keep a patient's medical records
- 173. How to notify a death
- 174. How to fill in a certificate of illness
- 175. How to notify a medical condition
- 176. How to refer and discharge a patient
- 177. How to assess fitness for driving at work
- 178. How to claim compensation for work-related injuries or diseases
- 179. How to complete a J88 form for an assault case and prepare for an appearance in court
- 180. How to assess drunk driving and the responsibilities of the doctor

SECTION 15: CLINICAL TRAINING AND TEACHING

- 181. How to establish an effective learning environment
- 182. How to to use a portfolio of learning
- 183. How to plan and implement a teaching activity
- 184. How to have effective learning encounters in the workplace
- 185. How to facilitate small-group learning
- 186. How to prepare a presentation
- 187. How to mentor a colleague
- 188. How to recognise and help the learner in difficulty

SECTION 16: LEADERSHIP AND CLINICAL GOVERNANCE

- 189. How to audit and improve the quality of your service
- 190. How to take on leadership roles and initiate teamwork
- 191. How to organise and run morbidity and mortality meetings
- 192. How to deal with a medical mistake
- 193. How to manage the impaired health practitioner or colleague
- 194. How to enable resilience and avoid burnout

Contact Raymond Selepe at RSelepe@vanschaiknet.com for more information.

To opt out, please send an email to marketing@vanschaiknet.com with 'Opt Out' in the subject line.

